

الواحــة للسيارات AL WAHA FOR CARS

THIS FUTURE



JETOUR Website



JETOUR Instagram





RUGGED and EXQUISITE


Originating from the design style of T2, it embodies a boxy and resolute aesthetic concept. With minimalist lines shaping a rugged character, it expresses a deep respect for nature.





EXTERIOR


VHDL (Vertical and Horizontal Design Language) aesthetics, perfectly proportioned design and powerful body shape.



Ultra large body size and ultra long wheelbase that balance comfortability and control

INTERIOR

Perfectly blend ruggedness with refined details. The materials are meticulously selected and the craftsmanship is refined to the highest standard.















Super hybrid technology i-DM

Outstanding engines and hybrid systems, both explosiveness and endurance. Smoother ride, stronger acceleration, more economical fuel consumption and better quietness

High Energy Efficiency High Performance High Safety High Intelligence

A world-class hybrid-specific engine with the two major advantages of high efficiency and low energy consumption

Dual motor drive + -3 speed DHT, with a maximum combined power of 280kW and a maximum combined torque of 610N.m

With a battery energy of 26.7kWh 1000km+ combined ultra-long driving range 139km NEDC pure electric driving range







Intelligent technology

People-oriented, using technology to empower every journey. Ultra-high intelligent configuration makes the trip full of fun and excitement.

-8core automotive chip with a 7nm process, capable of performing 8 trillion operations per second.


Over-sized screen, and makes the touch operations more accurate

°360 panoramic image + °180 transparent car bottom











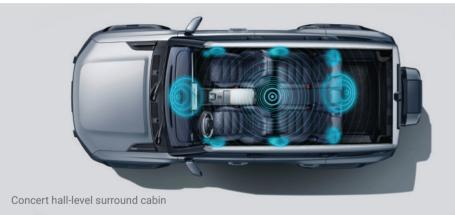


L2 Intelligent driving assistance

FCW, LDW, BSD, DOW, RCTA, AEB, TJA, LKA, ACC



Library-level quiet cabin





Premium Standard

Carefully selected materials, craftsmanship perfected to the highest standards, and striving for perfection in every detail, all to provide users with a better driving experience

+100 kinds of environmentally-friendly materials

Multi-layered soundproof glass

-12channel SONY premium Hi-Fi system





32000N·m/deg body torsional stiffness

High-strength steel accounts for up to %80

Safety

Comprehensive protection to the fullest, ensuring that every passenger on board is always safe and secure at all times.





The top pressure resistance reaches 147kN

Travel⁺ Expansion

Extensive interior and exterior space, fully equipped for camping living

4785×2006×1875 (mm) super large space 50+ storage spaces Fold the second-row seats flat, and enjoy a king-sized bed Magic Electric Tailgate



3.3kW vehicle to load Parking cooler

















Basic parameter







Width 2006mm

Vehicle colors









Interior colors

Black & blue



Black & green



